



Verti-Mix 40/50/70 Verti-Mix Verti-Mix-L Verti-Mix Double Verti-Mix Double K

Verti-Mix Triple





### Verti-Mix

- One for all

# Weighing device Different models enable exact the needs

**Extensions** 

Vario<sup>2</sup> mixing auger in stepped flight design

Different knife options and positions enable individual adaptation to various

#### Drawbar

Strautmann foddermixing wagons

Narrow and thus easy to manoeuvre.

Easy to unscrew and reposition for change from bottom to top linkage and height adjustment.

# Customised discharge options Most varied discharge options ensure individual adaptation to different circumstances.

Why mix fodder?

- Homogeneously mixed ingredients prevent the cows from selecting the fodder.
- → Higher milk yields with improved ingredients
- ightarrow All animals are optimally fed from the physiological point of view and are less prone

diseases

- $\rightarrow$  Healthy, long-living cows for a high degree of cost effectiveness
- Time saving and easier working
- Check of feed rations by means of weighing technology packages available as optional
- · Possible addition of low-cost industrial by-products



#### Verti-Mix

What you are going to appreciate ...

#### 1. Mixing quality

...because only cows enjoying optimum nutrition are healthy and deliver a good milk yield!

#### 2. Easy towing

...because your diesel consumption is reduced!

#### 3. Efficiency/Speed

... because you quickly achieve a homogeneous mixture!

#### 4. Flexibility

... because machines should adapt to your enterprise!

#### 5. Reliability

..... because your cows must be fed on 365 days a year!

Be among those who benefit from our more than 30 years of experience in fodder mixing technology and become one of our approx. 20,000 reference businesses!

#### Contents

Vario <sup>2</sup> mixing auger in stepped	flight de
sign	4-5
Extend service life!	6
Equipment options	7
Verti-Mix 40/50/70	8-9
Verti-Mix Double K	10-11
Extensions	12-13
Verti-Mix	14
Verti-Mix-L	15
Verti-Mix Double	16
Verti-Mix Triple	17
Discharge options	18-21
Bedding	22-23
Weighing and operation	24-25
Technical data	26-31

Technical modifications reserved

### Vario<sup>2</sup> mixing auger in stepped flight design

### - The allround talent

The Vario<sup>2</sup> mixing auger in stepped flight design – Variability and strength for any purpose

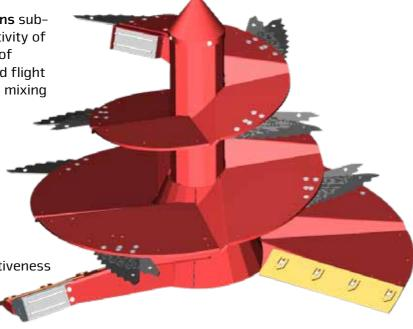
Due to the patented knife adjustment system, the Vario<sup>2</sup> mixing auger in stepped flight design can be perfectly adapted to your specific conditions of use. The robust and low-maintenance angular gear ensures long service life even under challenging conditions.

Strautmann Verti-Mix fodder mixing wagons substantially contribute to increase the productivity of modern dairy farms. The perfect geometry of container and Vario<sup>2</sup> mixing auger in stepped flight design is supported by the newly developed mixing auger

in stepped flight design. This ensures:

- Low power requirement
- Preservation of fodder structure
- Homogeneous mixing
- · Energy-saving short mixing times

Excellent mixing quality and proven easy towing guarantee absolute cost-effectiveness for any kind of application.



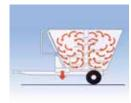
#### Adjustable front auger end/Scraper

Due to adjustable scraper bars at the front auger end and at the scraper, even finest components are reliably picked up from the ground and homogeneously mixed.



#### Robust heart

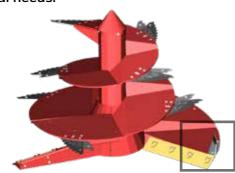
The heart of the Vario<sup>2</sup> mixing auger in stepped flight design is the very robust and durable gearbox. Stability and long maintenance intervals are achieved by means of a large-sized pair of tapered rollers, double sealing and a large grease chamber.



#### Effective mixing

The perfect harmonisation of mixing auger geometry and the distance to the container wall forms the basis for quick and homogeneous mixing.

Special equipment options help you to adapt your Vario<sup>2</sup> mixing auger in stepped flight design even better to your individual needs:




#### Scraper

"Scrapers" especially developed for very poorly structured feed rations (compact TMR) ensure an additional mixing effect and an improved fodder movement.




- Standard short knives
- Optional long knives, ideal for loosening straw and baled silage



Rale knif

The **bale knife** is perfectly suitable for cutting round bales.



#### Root crop knife

For fodder rations containing e.g. beets or potatoes, the optionally available **root crop knife** ensures better mixing and additional crushing of the ingredients.

#### Magnetic system

Technical modifications reserved

Each silage and any kind of purchased fodder might contain metallic foreign objects which might harm your dairy cattle. The **Strautmann magnetic system** (optional) mounted directly at the mixing auger protects your valuable livestock against internal injuries, thus ensuring herd health. The industrial magnets are mounted such that they have direct and immediate contact with the mixed fodder and thus very effectively filter out metallic foreign objects without them being carried away again from the magnet by the following fodder.






Result after 14 days of using our magnets (wedding ring as reference in the bottom right of the photo)

Technical modifications reserved

lechnical mod

### 🍅 strautmann

### Extend service life – Save money!



#### Innodur

Optional "INNODUR" wearing elements significantly extend the service life of the Vario<sup>2</sup> mixing augers in stepped flight design.

- 5 mm thick and 100 mm wide stainless steel elements
- Screwed to the auger windings with an overlap
- Quick and easy subsequent mounting also possible
- No labour-intensive welding required

### Stainless steel lining

Fodder rations with a high maize percentage (>75 % of the dry substance content of the total ration), in particular have an increased percentage of aggressive lactic acid. The acid attacks the container material and promotes the formation of rust films. A stainless steel lining for the container effectively prevents this.



- Stainless steel elements
- 1.5 mm thick and 90 cm high side panel elements
- 3 mm thick bottom plate
- Also subsequently available with 3 mm thick side panel elements

### For high demands - Heavy-duty design

When the mixing auger is replaced with a residual thickness of 5 mm:

Standard mixing auger 15 mm

Wear material 10 mm

#### Heavy-duty mixing auger 20 mm

Wear material 15 mm

#### → 50% longer service life = 50 % less wear costs

### Individual equipment options



#### Protective cover

between mixing auger and coaxial gearbox

- Made of robust plastic
- Recommended for compact mixtures (compact TMR) or for addition of larger quantities of water
- Reliable protection against fodder deposits between mixing auger and gearbox
- → Prevents the formation of toxic substances



Drawbar lug 40 mm



Rear-view camera & headlights



Monitor for rear-view camera



Coupling head linkage K80



Mineral feed funnel



Lighting



Counter-cutter (mechanical adjustment)



Counter-cutter (hydraulic adjustment)



Hydraulic motors – depending on the application, you can select from a range of motors of different speeds.

Technical modifications reserved

Technical modifications reserved

Strautmann fodder mixing wagons



### Verti-Mix 40/50/70

# - best mixing with up to 7 m<sup>3</sup>

The three smallest models of the towed fodder mixing wagons, Verti-Mix 40/50/70, guarantee highest fodder quality and mixing accuracy – even for smaller rations. With a mixing capacity of up to 7 m³, up to 50 dairy cows can be fed once a day.







#### Single discharge

- Feeding via side discharge options
- Selectable for the left-hand and/or right-hand side
- Loose and homogeneous fodder swathe
- The eccentric position of the discharge openings ensures even and quick fodder discharge.



#### Ladder

- Simplifies the addition of further components such as mineral feed or similar
- Galvanised for long service life
- Folding on Verti-Mix 40/50



#### Drawbar

- Available with top or bottom hitch
- Easy height adjustment by means of hole pattern

Technical data	Verti-Mix 40	Verti-Mix 50	Verti-Mix 70
Dimensions			
Length [m]	3.62	3.62	4.20
Width with one-sided discharge [m]	1.79	1.79	2.06
Widdth with two-sided discharge [m]	1.88	1.88	2.16
Height [m]	1.92 (2.07 with 150 mm extension)	2.18 (2.33 with 150 mm extension)	2.12 (2.37 with 250 mm extension)
Container wall thickness [mm]	6	6	6
Thickness of bottom plate [mm]	12	12	15
Dead weight			
Dead weight, basic machine [kg]	1,600	1,600	2,300
Loading capacity			
Loading capacity without extension [m³]	4	5	6
Loading capacity with 150 mm extension [m³]	4.5	5.5	-
Loading capacity with 250 mm extensi- Technical modifications reserved on [m³]	-	-	7 9



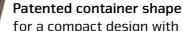
### Verti-Mix Double K

### - low filling height with up to 21 m<sup>3</sup>

Low stable overhead clearances or limited charging ranges are no longer a problem with the Verti-Mix Double K. The conical shape of the patented container enables a position of the tyres next to the container. Thus, the filling height remains low - even with large tyres and a mixing capacity of up to 21 m<sup>3</sup>.



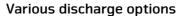
2 Vario<sup>2</sup> mixing auger in stepped



for a compact design with a large mixing capacity and large-sized 22.5" tyres



- Patented shape: Conical container, in the rear section equipped with a smaller mixing auger
- More fodder swirling due to mixing augers of different size
- → More intensive mixing effect
- · More fodder movement between the front and rear mixing auger
- → Reduced mixing times
- Enables the positioning of the wheels next to the container without affecting the vehicle width
- · Large tyres possible for excellent running characteristics



Most varied discharge options (side discharge options, crossover conveyor belts) enable a perfect adaptation of the machine to operational circumstances.







	Verti-Mix 1300	Verti-Mix 1500	Verti-Mix 1800	Verti-Mix 2100		
	Double K with 315/80 R	Double K with 315/80 R	Double K with 385/65 R	Double K with 385/65 R		
Technical data	22.5 tyres	22.5 tyres	22.5 tyres	22.5 tyres		
Dimensions	LLIS tyres	LLIS tyres	LLIO tyres	ZZIS tyres		
Length [m]	5.80	5.87	6.28	6.36		
Height [m]	2.36	2.58	2.61	2.86		
Width with crossover conveyor [m]	2.16	2.16	2.42	2.42		
Width with one-sided discharge [m]	2.28	2.28	2.54	2.54		
Width with two-sided discharge [m]	2.38	2.38	2.64	2.64		
Outside wheel width [m]	2.17	2.17	2.45	2.45		
Length with rear crossover conveyor [m]	5.97	5.97	6.41	6.41		
Container ground clearance [m]	0.57	0.57	0.57	0.57		
Distance Centre of drawbar lug - Centre of axle [m]	3.96	3.96	4.27	4.27		
Dead weight						
Basic machine from [kg]	4,900	5,400	6,200	6,700		
Gross vehicle weight rating						
Admissible tongue load [kg]	1,800	1,800	2,000	2,000		
Technically admissible gross vehicle weight rating 15 km/h, single axle [kg]	13,800	13,800	16,000	16,000		
Gross vehicle weight rating 25 km/h (StVZO), single axle [kg]	11,800	11,800	12,000	12,000		
Power required						
without switchgear [kW/HP]	51/70	64/84	72/99	79/108		
with switchgear [kW/HP]	36/50	39/54	44/61	48/66		
Loading capacity						
Usable mixing capacity* [m³]	13.0	15.0	18.0	21.0		
Axle						
Track width [mm]	1,850	1,850	2,060	2,060		
Container						
Container wall thickness [mm]	8	8	8	8		
Bottom plate [mm]	20	20	20	20		
Container length inner dimension incl. overflow ring [m]	4.28	4.42	4.83	4.99		
* Actually usable mixing capacity, augers having been deducted from the capacity						

Technical modifications reserved



### Verti-Mix

## - The one-auger mixer with up to 16.5 m<sup>3</sup>

The Verti–Mix is the compact classic model of the Strautmann vertical mixers. The innovative extension concept enables expanding enterprises to adapt these fodder mixing wagons to their current requirements. The Vario² mixing auger in stepped flight design and the individual discharge options make the Verti–Mix an all–rounder.





### Verti-Mix-L

# - Homogeneous mixing, flat bed - up to 12.5 m³

The Verti-Mix-L with the intelligently positioned axle is particularly suitable for low stable overhead clearances. Depending on the tyres and the extension, a very low height of 2.11 m can be implemented. Thus, even charging a vehicle of limited height is no problem.





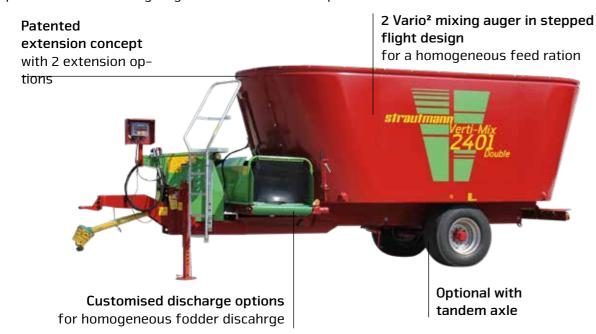
12



### Verti-Mix Double

### - Twice as good with up to 31 m<sup>3</sup>

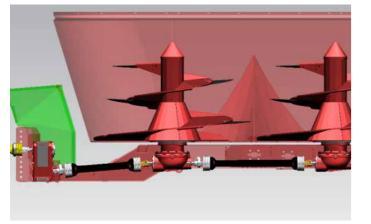
The fodder mixing wagons of the Verti-Mix Double series particularly excel by their high mixing capacity, while maintaining compact dimensions. The innovative extension concept enables expanding enterprises to adapt these fodder mixing wagons to their current requirements.





#### Smart container

- The adapted container geometry enables ideal vertical and horizontal mixing
  - → Shorter mixing times
- Standard overflow ring for additional stability
  - → Prevents the fodder from overflowing



#### Power train

- Drive of 2nd mixing auger via an additional T-coaxial gearbox
- One shear bolt coupling in front of each mixing auger gear
- Optionally equipped with 2-level reduction gear

### Verti-Mix Triple

### - 3 mixing augers for a maximum of 45 m<sup>3</sup>

The Verti–Mix Triple mixes large volumes in a homogeneous and efficient way. The Strautmann container geometry enables ideal mixing with little power and time required. Feed up to 270 cows with one mixture!



# Verti-Mix 4501 Triple

- Standard tridem axle with passive steering Option:
- Tridem axle with forced steering axle system

Tridem axle with forced steering axle system

#### Forced steering axle system

- Mechanical-hydraulic forced steering axle system
- Simple, robust and safe in use
- Particularly easy to manoeuvre, enables comfortable reverse travel
- Minimised tyre wear



#### Power shift gearbox

- Optional 2-level or 3-level power shift gearbox
- Less power required compared to the mechanical switchgear due to the fact that switching under load is possible
- · Equipped with standard continuous oil cooler
- Operation via E-control with integrated touch terminal

Technical modifications reserved

# You want your business to grow

### -Your Verti-Mix adapts to your growing needs

The patented container embossing at the top container edge provides the Strautmann mixing container with additional strength and stability. It serves as the basis for variable container extensions enabling you to adapt the capacity of the mixing container to your operational requirements.

#### Your advantages:

- Flexible customised extension of the capacity
- Highest stability of the container due to embossing
- Design of all components for maximum possible container capacity



Full use of container capacity. Depending on the space available in the enterprise, different extension options are at your disposal.



Inner overflow ring for optimum container use in case of low overhead clearances.



If extensions are added, continue to use the overflow ring.



### The right Verti-Mix

- For your needs...

Container width Container height\*

2.16 m 2.30 m

2.28 m 2.61 m

2.42 m 2.76 m

2.42 m 2.94 m

1.96 m 2.28 m

2.16 m 2.34 m

2.28 m 2.68 m

2.42 m 3.12 m

2.28 m 2.78 m

2.42 m 3.08 m

\*with smallest tyres
Technical modifications reserved

- Feeding of 6-8 cows per m³ when feeding once a day (depending on the ingredients/TS content)
- Volume adjustment possible by means of container extensions
- Basic machine/Mixing auger is always designed for maximum capacity

Verti-Mix to Verti-Mix Triple

 The volume specified corresponds to the actual mixing capacity. The mixing augers have already been deducted from the volume.

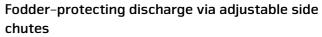












At the side discharge devices, adjustable chutes support the fodder discharge

The side chute mechanically operated by the side gate

- moves to rest position with the gate closed –
   Fodder residues move onto the swathe and do not fall onto the drive path
- ensures fodder discharge beyond the lane the wheels do not roll over the discharged fodder



#### Discharge in narrow dead-end feeding passages

- For comfortable feeding even in narrow dead-end feeding passages, side gates behind the wheels are used.
- The fodder is loosely discharged on one or both sides behind the wheels.\*



#### Rear centre discharge\*

- For central fodder discharge on the feeding table
- Ideal for the dosing of premixtures in silo units



#### Side discharge with conveyor extension\*

- Discharge with hydraulically folding conveyor extension
- Variable discharge width due to optional speed adjustment via hand-operated regulator or E-control
- Enables dosing into elevated feeding troughs

<sup>\*</sup>except for Verti-Mix 40/50/70



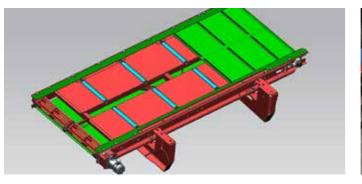
# Even and loose discharge

### - The Strautmann crossover conveyor

Easy discharge within the field of view. The Strautmann crossover conveyor proven intenthousands of applications discharges them ixed feed (incase of front discharge) – due to the open designeasily visible for the driver on the right-hand or left – hand side in the direction of motion. Variable conveyor speeds achieved by means of different motors or direct adjustability enable the fodder discharge width to be adapted as far as right up to directly in front of the feed fence. Speed adjustment is optionally available in mechanically-operated or electrically-operated version. The crossover conveyor drive is equipped with a standard floating oil motor, such that the conveyor is particularly smoothly running and there is no risk of bearing distortions.

The crossover conveyor is directly connected with the container. Thus, fodder residues on the conveyor are also weighed and exact fodder discharge is ensured.

The proven lattice bar roller ensures high tractions of the driving roller and slip-free power transmission. It prevents material from piling up on the roller and increases the service life of the conveyor thanks to the gentle return of the conveyor.









- Clean and homogeneous fodder discharge
- Optimum view of the fodder discharge from the tractor seat
- Variable discharge width due to optional speed adjustment via hand-operated regulator or E-control
- Optional 2nd hydraulic motor for two-sided drive



#### Rear crossover conveyor

- Clean and homogeneous fodder discharge
- Ideal for discharge in dead-end feeding passages
- Optimum view to the rear due to optional rear-view camera
- Variable discharge width due to optional speed adjustment via hand-operated regulator or E-control



#### Front V-conveyor

- Conveyor with displacement to the side (25 cm on both sides) and height adjustment (0-55 cm)
- Equipped with 2 standard hydraulic motors
- For most varied stable conditions
- Discharge at a distance to the machine or into elevated troughs



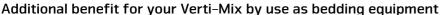
## Crossover conveyor with hydraulically folding conveyor extension

Verti-Mix to Verti-Mix Triple

- Clean and homogeneous fodder discharge
- Enables the charging of elevated troughs and feeding tables
- Despite increased discharge width, compact dimensions due to hydraulic swivel mechanism
- Variable discharge width due to optional speed adjustment via hand-operated regulator or E-control







A high-yield cow requires 2 kg of bedding material every day – more than 6 t per month for 100 cows. Thanks to this optional extra equipment, your Verti-Mix fodder mixing wagon can also be used for that type of work.





22

#### Fast bedding roller\*

The cleaner and more germ-free the cubicle, the healthier the animals. The ideal bedding materials are straw, peat, sawdust and lime. After the mixing process in the container has been finished, the bedding material is spread up to the head region of the cubicles via the roller

 comfortably and reliably for maximum animal comfort and udder health. If not in use, the roller can be easily folded to transport position by hydraulic operation.











#### Straw blower\*

- The Vario<sup>2</sup> mixing auger in stepped flight design easily cuts up the straw bale and undoes it.
- The mechanically powered straw blower throws the bedding mixture up to a width of 20 m into
- · Electro-hydraulic operation for the straw blower functions
- The standard position of the blower outlet is on the right-hand side in the direction of motion.
- · The throwing range can be hydraulically adjusted by means of a chute.

#### Feeding roll

- Optional hydraulically powered feeding roll
- Positioning in front of the throwing blower enables interruption of the discharge by switching the roll off
- Particularly recommended for more humid bedding mixtures and fodder discharge into elevated troughs

#### Rotary tower adjustment

- Optional rotary tower adjustment
- Throwing blower can be hydraulically rotated from the right-hand discharge in the direction of motion to left-hand discharge

\*not available on Verti-Mix 40/50/70, Verti-Mix-L, Verti-Mix Double K,

(Straw blower only available with front discharge)

Technical modifications reserved

<sup>\*</sup>only in combination with E-control

### 🌼 strautmann

## Operating and weighing

### - Take your choice

#### The Strautmann operating options

Strautmann responds to individual customer demands also with regard to the kind of operating device. The selection of the operating option depends on the user's requirements.



#### 1. Direct tractor connection

Precondition:

One double-acting control device for each function

#### Reasonable if:

- ... the tractor is uncoupled only rarely
- ... the fodder mixing wagon is only equipped with a side discharge



#### 2. Operation via Bowden cable

Precondition:

One double-acting control device at the tractor or alternatively one single-acting control device with free return line

#### Reasonable if:

... older tractors with only a few control devices are used



#### 3. Electrical control set

Precondition

One double-acting control device at the tractor or alternatively one single-acting control device with free return line

#### Reasonable if:

- ... awareness of comfort is existent and an increase in efficiency is requested
- ... the number of existing control devices is not sufficient for the machine functions



#### Weighing devices

The weighing device is an integral component of the fodder mixing wagon. Only an exact quantity determination of the individual ingredients ensures full use of the profitability of the fodder mixing wagon.



#### 1. PTM HL 50 -programmable weighing device

The PTM HL 50 is the start model of the Strautmann weighing devices

- 50 recipes
- From 30 ingredients
- Assessment
- Acoustic/Visual signal
- Compatible with radio remote control AV 70 for comfortable operation of weighing computer from the charging vehicle

### 2. PTM Advance Super USB – programmable weighing device with optional data transfer

A complete feeding control including time recording is of fundamental importance for cost optimisation on dairy farms.

- 150 recipes
- From 30 ingredients
- Multiline display
- Multi-Link compatible several devices can be connected
- Optional: Read-out and management by means of included software
- Optional: Wireless communication with farm PC via WLAN antenna
- Compatible with radio remote control AV 70 for comfortable operation of weighing computer from the charging vehicle

Technical modifications reserved Technical modifications reserved



# Technical data

	Verti-Mix 951-L 7.5 / 8.5 / 9.5 [m³]	Verti-Mix 1251-L 10.0 / 11.0 / 12.5 [m³]
Dimensions		
Length [m]	4.85	4.98
Width with one-sided discharge [m]	2.26	2.38
Width with two-sided discharge [m]	2.36	2.48
Outside wheel width [m]	1.90	1.90
Discharge height [m]	0.54	0.54
Distance Centre of drawbar lug – Centre of axle [m]	4.48	4.48
Dead weight		
Basic machine [kg]	3,150 / 3,200 / 3,250	3,700 / 3,800 / 3,900
Gross vehicle weight rating		
Admissible tongue load [kg]	2,500	2,500
Technically admissible gross vehicle weight rating 15 km/h, single axle [kg]	8,700	8,700
Power required HP	25 / 20 / /2	50 / 52 / 50
without switchgear 26 rpm	35 / 39 / 42	50 / 53 / 56
with switchgear 14.4/26 rpm	25 / 28 / 30	35 / 38 / 41
without switchgear 30 rpm	44 / 47 / 51	67 / 70 / 73
with switchgear 16.7/30 rpm	32 / 34 / 37	47 / 50 / 53
Power required kW		( (
without switchgear 26 rpm	26 / 29 / 31	37 / 39 / 41
with switchgear 14.4/26 rpm	18 / 21 / 22	26 / 28 / 30
without switchgear 30 rpm	32 / 35 / 38	49 / 51 / 54
with switchgear 16.7/30 rpm	24 / 25 / 27	35 / 37 / 39
Axle		
Track width [mm]	1,650	1,650
Container		
Container wall thickness [mm]	8	8
Bottom plate [mm]	18	20
Container length inner dimension incl. over-	2.63	2.93
flow ring [m]  Vehicle height depending on tyres with single ax	rle	
30 x 11.5 - 14.5 [m]	2.11 / 2.35 / 2.53	2.40 / 2.58 / 2.76
250-15 18 (18 PR) [m]	2.12 / 2.30 / 2.48	2.40 / 2.58 / 2.76
10.0/75-15.3 (18 PR) [m]	2.18 / 2.36 / 2.54	
400/60-15.5 (18 PR) [m]	2.17 / 2.35 / 2.53	2.46 / 2.64 / 2.82
.55, 55 15.5 (10 i ii) [iii]	2.11 / 2.55 / 2.55	2.10 / 2.04 / 2.02

•		<u>51</u>	T#	Ш		H		,
Verti-Mix 951	Verti-M	ix 1251	Verti-l	Mix 14(	01 Ver	ti-Mi	x 1651	

	Verti-Mix 951 7.5 / 8.5 / 9.5	Verti-Mix 1251 10.0 / 11.0 /	Verti-Mix 1401 12.0 / 13.0 /	Verti-Mix 1651 13.5 / 15.0 /
	[m³]	12.5 [m³]	14.0 [m³]	16.5 [m³]
Dimensions				
Length [m]	4.65	4.87	5.10	5.10
Width with crossover conveyor [m]	2.16	2.28	2.42	2.42
Width with one-sided discharge [m]	2.26	2.38	2.52	2.52
Width with two-sided discharge [m]	2.36	2.48	2.62	2.62
Outside wheel width [m]	1.78	2.04	2.23	2.23
Extension height [m]	- / 0.18 / 0.36	- / 0.18 / 0.36	- / 0.18/ 0.36	- / 0.18 / 0.36
Length with front crossover conveyor [m]	5.30	5.50	5.75	5.75
Length with rear crossover conveyor [m]	4.90	5.04	5.17	5.17
Discharge height, crossover conveyor [m]	0.75	0.87	0.74	0.74
Distance Centre of drawbar lug - Centre of axle [m]	3.38	3.47	3.72	3.72
Distance Centre of drawbar lug - Centre of axle with front crossover conveyor [m]	4.10	4.19	4.29	4.29
Dead weight				
with crossover conveyor [kg]	3,200 / 3,250	3,800 / 3,900	4700 / 4800 /	4,900 / 5,000
with trossover conveyor [kg]	/ 3,300	/ 4,000	4,900	/ 5,100
Gross vehicle weight rating				
Admissible tongue load [kg]	1,000	1,200	1,400	1,400
Technically admissible gross vehicle weight rating 15 km/h	7,000	12,000	12 200	12 200
Single axle [kg]	7,000	12,000	12,200	12,200
Gross vehicle weight rating 25 km/h (StVZO)	7,000	0.000	11.700	11.700
Single axle [kg]	7,000	9,000	11,400	11,400
Power required HP				
without switchgear 23 rpm	_	_	_	73 / 80 / 88
with switchgear 12.8/23 rpm	-	_	_	45 / 49 / 54
without switchgear 26 rpm	35 / 39 / 42	50 / 53 / 56	64 / 69 / 74	
with switchgear 14.4/26 rpm	25 / 28 / 30	35 / 38 / 41	40 / 43 / 46	
without switchgear 30 rpm	44 / 47 /51	67 / 70 / 73	76 / 82 / 88	88 / 96 / 105
with switchgear 16.7/30 rpm	32 / 34 / 37	47 / 50 / 53	54 / 58 / 62	62 / 69 / 73
Power required kW				
without switchgear 23 rpm	-	_	_	54 / 59 / 65
with switchgear 12.8/23 rpm	-	_	_	33 / 36 / 40
without switchgear 26 rpm	26 / 29 / 31	37 / 39 / 41	47 /51 / 54	
with switchgear 14.4/26 rpm	18 / 21 / 22	26 / 28 / 30	29 / 32 / 34	
without switchgear 30 rpm	32 / 35 /38	49 / 51 / 54	56 / 60 / 65	65 / 71 / 77
with switchgear 16.7/30 rpm	24 / 25 / 27	35 / 37 / 39	40 / 43 / 46	46 / 51 / 54
Axle				
Track width [mm]	1,510	1,630	1,740	1,740
Container				
Container wall thickness [mm]	8	8	8	8
Bottom plate [mm]	18	20	20	20
Container length inner dimension incl. overflow ring [m]	2.63	2.93	3.27	3.27

Technical modifications reserved



	Verti-Mix 951 7.5 / 8.5 / 9.5 [m³]	Verti-Mix 1251 10.0 / 11.0 / 12.5 [m³]	Verti-Mix 1401 12.0 / 13.0 / 14.0 [m³]	Verti-Mix 1651 13.5 / 15.0 / 16.5 [m³]
Vehicle height depending on tyres with single axle				
30 x 11.5 - 14.5 [m]	2.30 / 2.48 / 2.66	2.59 / 2.77 / 2.95	-	
250-15 18 (18 PR) [m]	2.32 / 2.50 / 2.68	2.61 / 2.79 / -	-	-
250–15 18 (18 PR) reduction of load capacity [kg]	_	8,500	-	-
10.0/75-15.3 (18 PR) [m]	2.31 / 2.49 / 2.67	-	-	-
400/60-15.5 (14 PR) [m]	2.43 / 2.61 / 2.79	-	-	-
400/60-15.5 (18 PR) [m]	-	2.72 / 2.90 / 3.08	2.89 / 3.07 / 3.25	3.05 / - / -
400/60-15.5 (18 PR) reduction of load capacity [kg]	_	-	9,660	9,660
8.15-15 (14 PR) double, track 1500 mm [m]	_	2.58 / 2.76 / 2.94	2.76 / 2.94 / 3.12	2.94 / 3.12 / 3.30
215/75R17.5 (133) double [m]	_	-	2.80 / 2.98 / 3.16	2.97 / 3.15 /3.33
435/50 R 19.5 [m]	- -	2.80 / 2.98/ 3.16	2.97 / 3.15 / 3.33	3.14 / 3.32 / 3.50



	Verti-Mix 1501 Double 12 / 13.5 / 15 [m³]	Verti-Mix 1801 Double 14 / 16 / 18 [m³]	Verti-Mix 2401 Double 19 / 21.5 / 24 [m³]	Verti-Mix 3101 Double 25 / 28 / 31 [m³]
Dimensions				
Length [m]	6.34	6.71	7.06	7.44
Width with crossover conveyor [m]	1.96	2.16	2.28	2.42
Width with one-sided discharge [m]	2.06	2.26	2.38	2.52
Width with two-sided discharge [m]	2.16	2.36	2.48	2.62
Outside wheel width [m]	2.03	2.03	2.25	2.37
Extension height [m]	- / 0.18 / 0.36	- / 0.18 / 0.36	- / 0.18 / 0.36	- / 0.18 / 0.36
Length with front crossover conveyor [m]	7.01	7.40	7.76	8.13
Length with rear crossover conveyor [m]	6.61	6.98	7.27	7.55
Discharge height, crossover conveyor [m]	0.79	0.81	0.81	1.03
Distance Centre of drawbar lug - Centre of axle [m]	4.37	4.55	4.55	4.70
Distance Centre of drawbar lug - Centre of axle with front crossover conveyor [m]	5.03	5.24	5.24	5.40
Dead weight				
with two-sided discharge [kg]	5,300 / 5,350 / 5,400	5,900 / 5,950 / 6,000	7,100 / 7,150 / 7,200	9,400 / 9,500 / 9,600
with crossover conveyor [kg]	5,500 / 5,550 / 5,600	6,100 / 6,150 / 6,200	7,300 / 7,350 / 7,400	9,600 / 9,700 / 9,800
Gross vehicle weight rating				
Admissible tongue load [kg]	1,800	1,800	1,800	2,000
Admissible tongue load if axle moved forward by 400 mm [kg]	400	-	-	-
Technically admissible gross vehicle weight rating 15 km/h,	11,800	12,600	12,600	-
Technically admissible gross vehicle weight	11,800	12,600 11,800 (track 1650mm) / 17,800 (track 1720mm)	17,800 (track 1720mm) / 25,800 (track	- 18,000 (track 1720mm) / 26,000 (track 1930mm)
Technically admissible gross vehicle weight rating 15 km/h, single axle [kg]  Technically admissible gross vehicle weight rating 15 km/h, tandem axle [kg]  Gross vehicle weight rating 25 km/h (StV-Z0),	11,800 - 11,800	11,800 (track 1650mm) / 17,800	17,800 (track 1720mm) /	1720mm) /
Technically admissible gross vehicle weight rating 15 km/h, single axle [kg]  Technically admissible gross vehicle weight rating 15 km/h, tandem axle [kg]  Gross vehicle weight rating 25 km/h (StV-ZO), single axle [kg]  Gross vehicle weight rating 25 km/h (StV-ZO), tandem axle [kg]	-	11,800 (track 1650mm) / 17,800 (track 1720mm)	17,800 (track 1720mm) / 25,800 (track 1930mm)	1720mm) / 26,000 (track
Technically admissible gross vehicle weight rating 15 km/h, single axle [kg]  Technically admissible gross vehicle weight rating 15 km/h, tandem axle [kg]  Gross vehicle weight rating 25 km/h (StV-Z0), single axle [kg]  Gross vehicle weight rating 25 km/h (StV-Z0), tandem axle [kg]  Power required HP	-	11,800 (track 1650mm) / 17,800 (track 1720mm) 11,800	17,800 (track 1720mm) / 25,800 (track 1930mm) 11,800	1720mm) / 26,000 (track 1930mm) - 18,000
Technically admissible gross vehicle weight rating 15 km/h, single axle [kg]  Technically admissible gross vehicle weight rating 15 km/h, tandem axle [kg]  Gross vehicle weight rating 25 km/h (StV-Z0), single axle [kg]  Gross vehicle weight rating 25 km/h (StV-Z0), tandem axle [kg]  Power required HP  with switchgear 12.8/23 rpm	- 11,800 - -	11,800 (track 1650mm) / 17,800 (track 1720mm) 11,800 17,800 (track 1720mm)	17,800 (track 1720mm) / 25,800 (track 1930mm) 11,800	1720mm) / 26,000 (track 1930mm) -
Technically admissible gross vehicle weight rating 15 km/h, single axle [kg]  Technically admissible gross vehicle weight rating 15 km/h, tandem axle [kg]  Gross vehicle weight rating 25 km/h (StV-Z0), single axle [kg]  Gross vehicle weight rating 25 km/h (StV-Z0), tandem axle [kg]  Power required HP  with switchgear 12.8/23 rpm  without switchgear 26 rpm	- 11,800 - - - 84 / 92 / 102	11,800 (track 1650mm) / 17,800 (track 1720mm) 11,800 17,800 (track 1720mm) - 90 / 99 / 109	17,800 (track 1720mm) / 25,800 (track 1930mm) 11,800 17,800	1720mm) / 26,000 (track 1930mm) - 18,000
Technically admissible gross vehicle weight rating 15 km/h, single axle [kg]  Technically admissible gross vehicle weight rating 15 km/h, tandem axle [kg]  Gross vehicle weight rating 25 km/h (StV-ZO), single axle [kg]  Gross vehicle weight rating 25 km/h (StV-ZO), tandem axle [kg]  Power required HP  with switchgear 12.8/23 rpm  without switchgear 26 rpm  with switchgear 14.4/26 rpm	- 11,800 - - 84 / 92 / 102 52 / 57 / 62	11,800 (track 1650mm) / 17,800 (track 1720mm) 11,800 17,800 (track 1720mm) - 90 / 99 / 109 54 / 61 / 67	17,800 (track 1720mm) / 25,800 (track 1930mm) 11,800 17,800 - 130 / 139 / 146 82 / 87 / 91	1720mm) / 26,000 (track 1930mm) - 18,000
Technically admissible gross vehicle weight rating 15 km/h, single axle [kg]  Technically admissible gross vehicle weight rating 15 km/h, tandem axle [kg]  Gross vehicle weight rating 25 km/h (StV-Z0), single axle [kg]  Gross vehicle weight rating 25 km/h (StV-Z0), tandem axle [kg]  Power required HP  with switchgear 12.8/23 rpm  without switchgear 26 rpm  without switchgear 14.4/26 rpm	- 11,800 - - 84 / 92 / 102 52 / 57 / 62 99 / 109 / 120	11,800 (track 1650mm) / 17,800 (track 1720mm) 11,800 17,800 (track 1720mm) - 90 / 99 / 109 54 / 61 / 67 114 / 124 / 133	17,800 (track 1720mm) / 25,800 (track 1930mm)  11,800  17,800   130 / 139 / 146  82 / 87 / 91  142 / 155 / 166	1720mm) / 26,000 (track 1930mm)  -  18,000  101 / 106 / 112
Technically admissible gross vehicle weight rating 15 km/h, single axle [kg]  Technically admissible gross vehicle weight rating 15 km/h, tandem axle [kg]  Gross vehicle weight rating 25 km/h (StV-ZO), single axle [kg]  Gross vehicle weight rating 25 km/h (StV-ZO), tandem axle [kg]  Power required HP  with switchgear 12.8/23 rpm  without switchgear 26 rpm  without switchgear 30 rpm  with switchgear 16.7/30 rpm	- 11,800 - - 84 / 92 / 102 52 / 57 / 62	11,800 (track 1650mm) / 17,800 (track 1720mm) 11,800 17,800 (track 1720mm) - 90 / 99 / 109 54 / 61 / 67	17,800 (track 1720mm) / 25,800 (track 1930mm) 11,800 17,800 - 130 / 139 / 146 82 / 87 / 91	1720mm) / 26,000 (track 1930mm) - 18,000
Technically admissible gross vehicle weight rating 15 km/h, single axle [kg]  Technically admissible gross vehicle weight rating 15 km/h, tandem axle [kg]  Gross vehicle weight rating 25 km/h (StV-Z0), single axle [kg]  Gross vehicle weight rating 25 km/h (StV-Z0), tandem axle [kg]  Power required HP  with switchgear 12.8/23 rpm  without switchgear 26 rpm  with switchgear 14.4/26 rpm  with switchgear 30 rpm  with switchgear 16.7/30 rpm  Power required kW	- 11,800 - - 84 / 92 / 102 52 / 57 / 62 99 / 109 / 120	11,800 (track 1650mm) / 17,800 (track 1720mm) 11,800 17,800 (track 1720mm) - 90 / 99 / 109 54 / 61 / 67 114 / 124 / 133	17,800 (track 1720mm) / 25,800 (track 1930mm)  11,800  17,800   130 / 139 / 146  82 / 87 / 91  142 / 155 / 166	1720mm) / 26,000 (track 1930mm)  -  18,000  101 / 106 / 112  113 / 125 / 133
Technically admissible gross vehicle weight rating 15 km/h, single axle [kg]  Technically admissible gross vehicle weight rating 15 km/h, tandem axle [kg]  Gross vehicle weight rating 25 km/h (StV-ZO), single axle [kg]  Gross vehicle weight rating 25 km/h (StV-ZO), tandem axle [kg]  Power required HP  with switchgear 12.8/23 rpm  without switchgear 26 rpm  with switchgear 14.4/26 rpm  with switchgear 16.7/30 rpm  Power required kW  with switchgear 12.8/23 rpm	- 11,800 - - 84 / 92 / 102 52 / 57 / 62 99 / 109 / 120 62 / 67 / 73	11,800 (track 1650mm) / 17,800 (track 1720mm) 11,800 17,800 (track 1720mm) - 90 / 99 / 109 54 / 61 / 67 114 / 124 / 133	17,800 (track 1720mm) / 25,800 (track 1930mm)  11,800  17,800   130 / 139 / 146  82 / 87 / 91  142 / 155 / 166	1720mm) / 26,000 (track 1930mm)  -  18,000  101 / 106 / 112
Technically admissible gross vehicle weight rating 15 km/h, single axle [kg]  Technically admissible gross vehicle weight rating 15 km/h, tandem axle [kg]  Gross vehicle weight rating 25 km/h (StV-Z0), single axle [kg]  Gross vehicle weight rating 25 km/h (StV-Z0), tandem axle [kg]  Power required HP  with switchgear 12.8/23 rpm  without switchgear 26 rpm  with switchgear 14.4/26 rpm  with switchgear 30 rpm  with switchgear 16.7/30 rpm  Power required kW	- 11,800 - - 84 / 92 / 102 52 / 57 / 62 99 / 109 / 120	11,800 (track 1650mm) / 17,800 (track 1720mm) 11,800 17,800 (track 1720mm) - 90 / 99 / 109 54 / 61 / 67 114 / 124 / 133	17,800 (track 1720mm) / 25,800 (track 1930mm)  11,800  17,800   130 / 139 / 146  82 / 87 / 91  142 / 155 / 166	1720mm) / 26,000 (track 1930mm)  -  18,000  101 / 106 / 112  113 / 125 / 133
Technically admissible gross vehicle weight rating 15 km/h, single axle [kg]  Technically admissible gross vehicle weight rating 15 km/h, tandem axle [kg]  Gross vehicle weight rating 25 km/h (StV-Z0), single axle [kg]  Gross vehicle weight rating 25 km/h (StV-Z0), tandem axle [kg]  Power required HP  with switchgear 12.8/23 rpm  without switchgear 26 rpm  with switchgear 14.4/26 rpm  with switchgear 16.7/30 rpm  Power required kW  with switchgear 12.8/23 rpm	- 11,800  - 84 / 92 / 102 52 / 57 / 62 99 / 109 / 120 62 / 67 / 73  - 61 / 67 / 75 38 / 42 / 45	11,800 (track 1650mm) / 17,800 (track 1720mm) 11,800 17,800 (track 1720mm) - 90 / 99 / 109 54 / 61 / 67 114 / 124 / 133 71 / 76 / 82	17,800 (track 1720mm) / 25,800 (track 1930mm) 11,800 17,800 - 130 / 139 / 146 82 / 87 / 91 142 / 155 / 166 99 / 106 / 111	1720mm) / 26,000 (track 1930mm)  -  18,000  101 / 106 / 112  113 / 125 / 133
Technically admissible gross vehicle weight rating 15 km/h, single axle [kg]  Technically admissible gross vehicle weight rating 15 km/h, tandem axle [kg]  Gross vehicle weight rating 25 km/h (StV-ZO), single axle [kg]  Gross vehicle weight rating 25 km/h (StV-ZO), tandem axle [kg]  Power required HP  with switchgear 12.8/23 rpm  without switchgear 26 rpm  with switchgear 14.4/26 rpm  with switchgear 16.7/30 rpm  Power required kW  with switchgear 12.8/23 rpm  without switchgear 12.8/23 rpm	- 11,800  - 84 / 92 / 102 52 / 57 / 62 99 / 109 / 120 62 / 67 / 73  - 61 / 67 / 75	11,800 (track 1650mm) / 17,800 (track 1720mm) 11,800 17,800 (track 1720mm) - 90 / 99 / 109 54 / 61 / 67 114 / 124 / 133 71 / 76 / 82 - 66 / 72 / 80	17,800 (track 1720mm) / 25,800 (track 1930mm)  11,800  17,800  130 / 139 / 146 82 / 87 / 91 142 / 155 / 166 99 / 106 / 111  95 / 102 / 107	1720mm) / 26,000 (track 1930mm)  -  18,000  101 / 106 / 112  113 / 125 / 133

Technical data Verti-Mix Double



Axle	Verti-Mix 1501 Double 12 / 13.5 / 15 [m³]	Verti-Mix 1801 Double 14 / 16 / 18 [m³]	Verti-Mix 2401 Double 19 / 21.5 / 24 [m³]	Verti-Mix 3101 Double 25 / 28 / 31 [m³]
Track width [mm]	1,520	1,520 / 1,650 / 1,720	1,720 / 1,930	1,720 / 1,930
Container				
Container wall thickness [mm]	8	8	8	8
Bottom plate [mm]	18	20	20	20
Container length inner dimension incl. over-flow ring [m]	4.40	4.77	5.19	5.67
Vehicle height depending on tyres with sing	le axle			
400/60-15.5 (18 PR) [m]	2.44 / 2.62/ 2.80	_	-	-
400/60-15.5 (18 PR) track 1500 mm, central axle position [m]	2.38 / 2.56 / 2.74			
8.15-15 (14 PR) double, track 1500 mm [m]	2.29 / 2.47 / 2.65	2.34 / 2.52 / 2.70		
8.15-15 (14 PR) double, track 1500 mm, cent- ral axle position [m]	2.28 / 2.46 / 2.64			
215/75 R 17.5 (133) double, track 1500 mm, central axle position [m]	2.35 / 2.52 / 2.70			
215/75R17.5 (133) double [m]	2.36 / 2.54 / 2.72	2.37 / 2.55 / 2.73		
235/75R 17.5, double, track 1720 mm [m]			2.68 / 2.86 / 3.04	
435/50 R 19.5 [m]	2.51 / 2.69 / 2.87	2.52 / 2.70 / 2.88	2.80 / 2.98 / 3.16	
435/50 R 19.5 track 1500 mm, central axle position [m]	2.49 / 2.67 / 2.85			
455/45R 22.5, track 1720 mm [m]			2.85 / 3.03 / 3.21	
Vehicle height depending on tyres with tand	lem axle			
10.0/75-15.3 TD track 1650 mm [m]		2.38 / 2.56 / 2.74		
400/60-15.5 (18 PR), track 1720 mm [m]		2.51 / 2.69 / 2.87	2.80 / 2.98 / 3.16	
/25 /50 D 10 5 4 1. 1020 []			200 /207 /225	222/2/1/250



	Verti-Mix 3451 Triple 28.5 / 31.5 / 34.5 [m³]	Verti-Mix 4501 Triple 38.0 / 41.5 / 45.0 [m³]
Dimensions		
Length [m]	9.43	9.94
Width with crossover conveyor [m]	2.28	2.42
Width with one-sided discharge [m]	2.38	2.52
Width with two-sided discharge [m]	2.48	2.62
Outside wheel width [m]	2.17	2.36
Extension height [m]	- / 0.18 / 0.36	- / 0.18 / 0.36
Length with front crossover conveyor [m]	10.15	10.66
Discharge height [m]	1.10	1.05
Distance Centre of drawbar lug - Centre of axle [m]	5.86	6.00
Distance Centre of drawbar lug - Centre of axle with front	6.59	6.72
crossover conveyor [m]  Dead weight		
with two-sided discharge [kg]	10.07/ /10.007 /11.100	12.250 / 12.270 / 12.500
with crossover conveyor [kg]	10,874 / 10,987 / 11,100 11,174 / 11,287 / 11,400	13,258 / 13,379 / 13,500 13,558 / 13,679 / 13,800
	11,174 / 11,287 / 11,400	13,558 / 13,679 / 13,800
Gross vehicle weight rating Admissible tonque load [kg]	2,000	2,000
	2,000	2,000
Axle load [kg] Technically admissible gross vehicle weight rating 15 km/h,	9,000	8,000
tandem axle [kg]	26,000	-
Technically admissible gross vehicle weight rating 15 km/h, tridem axle [kg]	38,000	38,000
Gross vehicle weight rating 25 km/h (StVZO), tandem axle [kg]	20,000	-
Gross vehicle weight rating 25 km/h (StVZO), tridem axle [kg]	26,000	26,000
Power required HP		
with switchgear 12.8/23 rpm	-	170 / 180 / 190
with switchgear 14.4/26 rpm	140 / 150 / 160	
with switchgear 16.7/30 rpm	160 / 170 / 180	-
Power required kW		
with switchgear 12.8/23 rpm	-	125 / 132 / 139
with switchgear 14.4/26 rpm	103 / 110 / 117	_
with switchgear 16.7/30 rpm	117 / 125 / 132	
Axle		
Track width [mm]	1,730	1,800
Wheelbase [m]	1,360	1,360
Container		
Container wall thickness [mm]	8	8
Bottom plate [mm]	20	20
Container length inner dimension incl. overflow ring [m]	7.48	8.09
Vehicle height depending on tyres with tandem axle		
435/50 R 19.5, track 1930 mm [m]	2.90 / 3.08 / 3.26	-
235/75 R 17.5 double [m]	2.78 / 2.96 / 3.14	-
455/45 R 22.5 [m]	2.96 / 3.14 / 3.32	-
Vehicle height depending on tyres with tridem axle		
235/75 R 17.5 double, track 1720 mm [m]	2.78 / 2.96 / 3.14	3.12 / 3.30 / 3.48
435/50 R 19.5 [m]	2.90 / 3.08 / 3.26	3.20 / 3.80 / 3.56
455/45 R 22.5, track 1720 mm [m]	2.96 / 3.14 / 3.32	3.26 / 3.44 / 3.62



www.strautmann.com

B. Strautmann & Söhne GmbH u. Co. KG



Bielefelder Straße 53 D-49196 Bad Laer Phone: +49(0)5424/802-0 info@strautmann.com www.strautmann.com